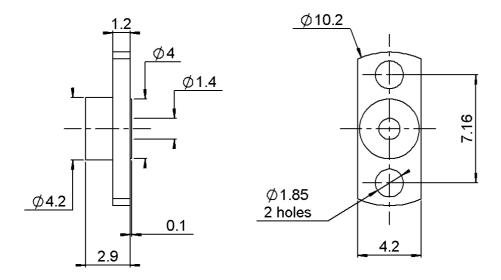
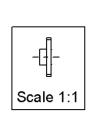
TWO HOLE FLANGE SHROUD 0.4MM

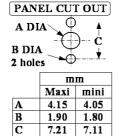
FULL DETENT

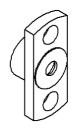
R222.450.021

Series: SMP









All dimensions are in mm.



COMPONENTS	MATERIALS	PLATINGS (μm)
BODY CENTER CONTACT OUTER CONTACT INSULATOR GASKET OTHERS PARTS -	STAINLESS STEEL	PASSIVATED

Issue: 0704 B

In the effort to improve our products, we reserve the right to make changes judged to be



TWO HOLE FLANGE SHROUD 0.4MM

FULL DETENT

R222.450.021

Series: SMP

PACKAGING

Standard	Unit	Other
100	'W' option	Contact us

SPECIFICATION

ELECTRICAL CHARACTERISTICS

 $\begin{array}{ccc} \text{Impedance} & & \textbf{NA} & \Omega \\ \text{Frequency} & & \textbf{NA} & \text{GHz} \end{array}$

VSWR $NA + 0,0000 \times F(GHz) Maxi$

Insertion loss $NA \sqrt{F(GHz)} MAxi$

RF leakage - (NA - F(GHz)) dB Maxi Voltage rating NA Veff Maxi

Dielectric withstanding voltage NA Veff mini Insulation resistance NA M Ω mini

ENVIRONMENTAL

Operating temperature -65/+165 ° C

Hermetic seal NA Atm.cm3/s

Panel leakage NA

OTHERS CHARACTERISTICS

Assembly instruction

Others:

MECHANICAL CHARACTERISTICS

Center contact retention

Axial force – Mating end
Axial force – Opposite end
Torque

NA N mini
NA N mini
NA N.cm mini

Recommended torque

Mating NA N.cm Panel nut NA N.cm

Mating life 100 Cycles mini

Weight **0,3500** g

Issue: 0704 B

In the effort to improve our products, we reserve the right to make changes judged to be



TWO HOLE FLANGE SHROUD 0.4MM

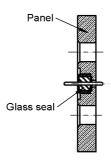
FULL DETENT

R222.450.021

Series: SMP

ADDITIONAL INFORMATIONS MOUNTING INSTRUCTIONS

1- Check the quality of the soldering, as well as the position of the glass seal in the package.

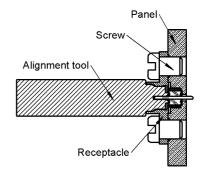


2- Place the receptacle and pre-assembled screw on the package.

Mount the aligning tool R2821.860.022 into the receptacle to ensure a good concentricity.

Screw the receptacle on the package.

Remove the aligning tool.



Issue: 0704 B

In the effort to improve our products, we reserve the right to make changes judged to be

